Lecture 4: Intermediate macroeconomics, autumn 2012 Lars Calmfors

Literature: Krugman-Obstfeld-Melitz, Chapters 14 and 15.



What have we done so far? Where are we going?

- Lecture 1: National income, saving and investment in closed and small open economies
- Lecture 2: Economic growth
- Lecture 3: The labour market
- Lectures 4-7: Analytical framework for the analysis of macroeconomic policy in a small open economy (Krugman-Obstfeld-Melitz, EEAG report)
- Lectures 8-10: In-depth analysis of specific topics (Mankiw, EEAG report, Swedish Fiscal Policy 2012, Caslmfors).



Where are we going?

Short-run macroeconomic equilibrium under floating and fixed exchange rates

Monetary union and the euro

• Lecture 4:

- Exchange rates and interest rates (Krugman-Obstfeld-Melitz ch. 14)
- The role of money (Krugman-Obstfeld-Melitz chapter 15)

• Lecture 5:

- Price levels and the exchange rate in the long run (Krugman-Obstfeld-Melitz chapter 16)
- Output and the exchange rate in the short run (Krugman-Obstfeld-Melitz chapter 17)

• Lecture 6:

Fixed exchange rates (Krugman-Obstfeld-Melitz chapter 18)

• Lecture 7:

 Optimal currency areas and EMU (Krugman-Obstfeld-Melitz chapter 20, EEAG report chapters 1-2)



Topics for today

- Exchange rate determination
- Non-covered and covered interest rate parity
- Money demand
- Equilibrium interest rates
- Determination of the long-run price level
- Neutrality of money
- The exchange rate under inflation targeting



The definition of exchange rates in Krugman-Obstfeld-Melitz

Real exchange rate: the relative price between goods in different countries

Nominal exchange rate: the relative price between different currencies

Two ways of expressing the nominal exchange rate

- Direct (American) terms units of domestic currency per unit of foreign currency: SEK/\$; SEK/€
- Indirect (European) terms units of foreign currency per unit of domestic currency: \$/SEK; €/SEK

Krugman-Obstfeld-Melitz use the number of units of domestic currency per unit of foreign currency (SEK/\$). Mankiw does the reverse.

With the Krugman-Obstfeld-Melitz definition

 E^{\uparrow} SEK/ $^{\uparrow}$ Depreciation (devaluation) of the krona

 E^{\downarrow} SEK/ $^{\downarrow}$ Appreciation (revaluation) of the krona



- The terms depreciation and appreciation are used for exchange rate changes in a floating exchange rate system.
- The terms devaluation and revaluation are used for exchange rate changes in a fixed-exchange rate system (parity changes)



<u>Krugman-Obstfeld-Melitz definition of the real exchange rate</u> for the Swedish krona (Sweden)

 $P_{US}E/P_{SW}$

 P_{US} = US product price in \$

E = nominal exchange rate (SEK/\$)

 P_{SW} = Swedish product price in SEK

Mankiw-Taylor has the reverse definition:

 $P_{SW}E /\!\!/ P_{US}$

E' = S/SEK

With the Krugman-Obstfeld-Melitz definition

$$P_{US}E/P_{SW}\uparrow$$

Real depreciation (Swedish goods become relatively cheaper)

A real depreciation occurs if E^{\uparrow} , P_{US}^{\uparrow} or P_{SW}^{\downarrow}

$$P_{US}E/P_{SW}\downarrow$$

Real appreciation (Swedish goods become relatively more expensive)

A real appreciation occurs if $E \downarrow$, $P_{US} \downarrow$ or $P_{SW} \uparrow$



The real exchange rate cont.

- At a given relative price in national currencies, a change in the nominal exchange rate implies a change in the real exchange rate.
- Since prices are sticky, the relative price in national currencies is given in the short run.
- The nominal exchange rate is thus the most important determinant of real exchange rate changes in the short run.
- Note: The real exchange rate is usually defined in terms of consumer prices while Krugman-Obstfeld-Melitz uses producer prices.



Agents in the foreign currency market

- Commercial banks (interbank trading)
- Corporations (multinationals)
- Non-bank financial institutions (pension funds, hedge funds etc.)
- Central banks

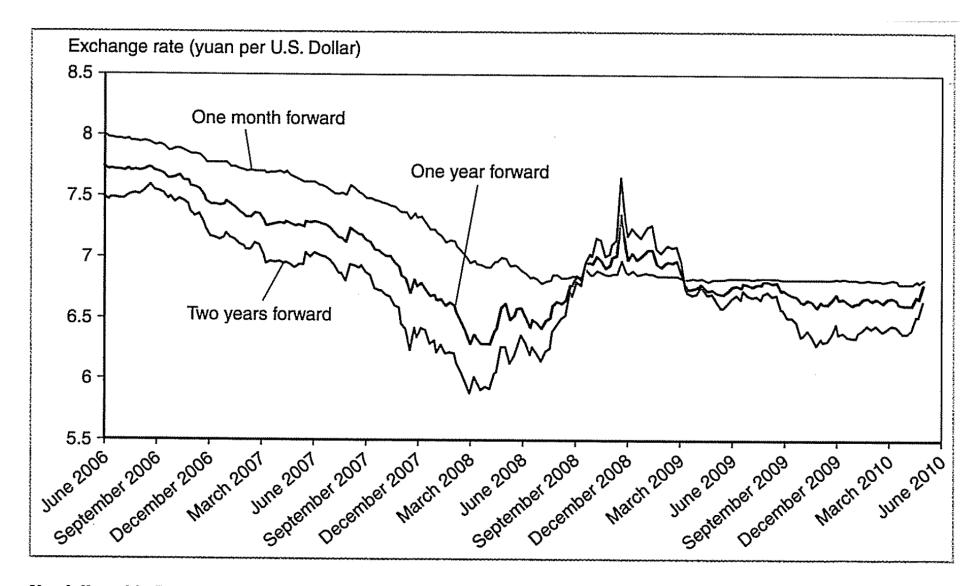


Arbitrage

All cross exchange rates must be consistent with each other

- Spot exchange rates
- Forward exchange rates
- Forward contract a contract to buy or sell currency at a given price at a given future point of time
- Futures contract a contract to buy or sell currency at a given price at a given future point of time that can be traded in the market
- Option the right to buy or sell currency at a certain price at a certain future point of time
- Swap a combination of a spot and a forward transaction in the currency market





Nondeliverable Forward Exchange Rates, China Yuan per Dollar

Source: Datastream.

Demand for currencies

- Investors care about the real return (nominal return less inflation)
- When investors compare investments in different currencies, only differences in nominal returns matter for an investor from a particular country

Relevant factors

- 1. Nominal return
- 2. Risk
- 3. Liquidity
- For most OECD countries risk and liquidity is more or less the same, so it is mainly differences in expected returns that matter.
- But in some situations like the current one, default risk may matter
 - banks
 - treasury bills



Equilibrium in the foreign currency market

Think in terms of an American investor, who compares returns in dollars

US interest rate: $R_{\$}$

Eurozone interest rate: R_{ϵ}

Expected exchange rate gain from a euro investment:

$$(E_{s/e}^e - E_{s/e})/E_{s/e}$$

Expected return of a euro investment: $R_{\in} + (E_{\$/\in}^e - E_{\$/\in})/E_{\$/\in}$

Difference in returns: $R_{\$} - R_{\$} - (E_{\$/\$}^e - E_{\$/\$}) / E_{\$/\$}$

Interest rate parity

$$R_{\$} = R_{\$} + (E_{\$/\$}^e - E_{\$/\$}) / E_{\$/\$}$$

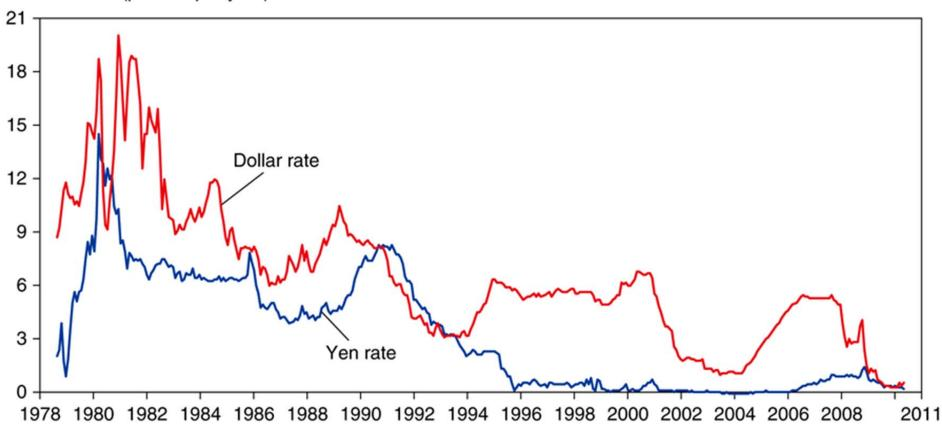
A higher interest rate in the US than in the euro area must be matched by an expected exchange rate gain on a euro investment

$$R_{\$} - R_{\$} > 0 \iff (E_{\$/\$}^e - E_{\$/\$}) / E_{\$/\$} > 0.$$



Fig. 14-2: Interest Rates on Dollar and Yen Deposits, 1978–2011

Interest rates (percent per year)



Source: Datastream. Three-month interest rates are shown.

Fig. 14-3: The Relation Between the Current Dollar/Euro Exchange Rate and the Expected Dollar Return on Euro Deposits

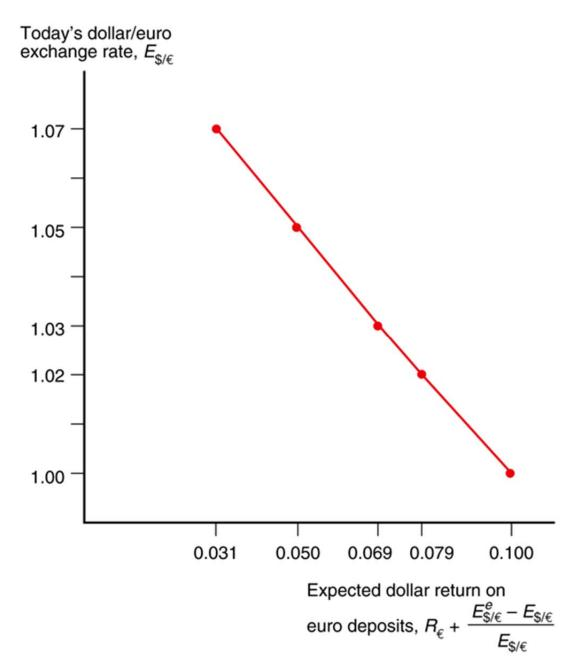


Fig. 14-4: Determination of the Equilibrium Dollar/Euro Exchange Rate

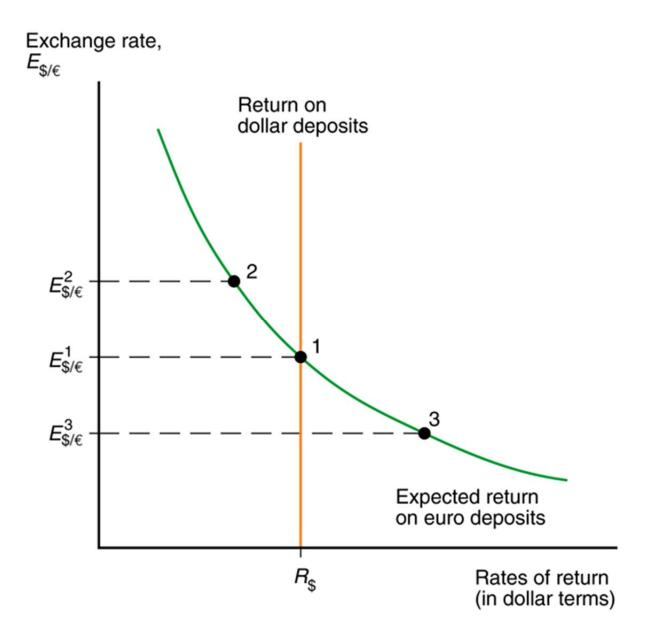


Fig. 14-5: Effect of a Rise in the Dollar Interest Rate

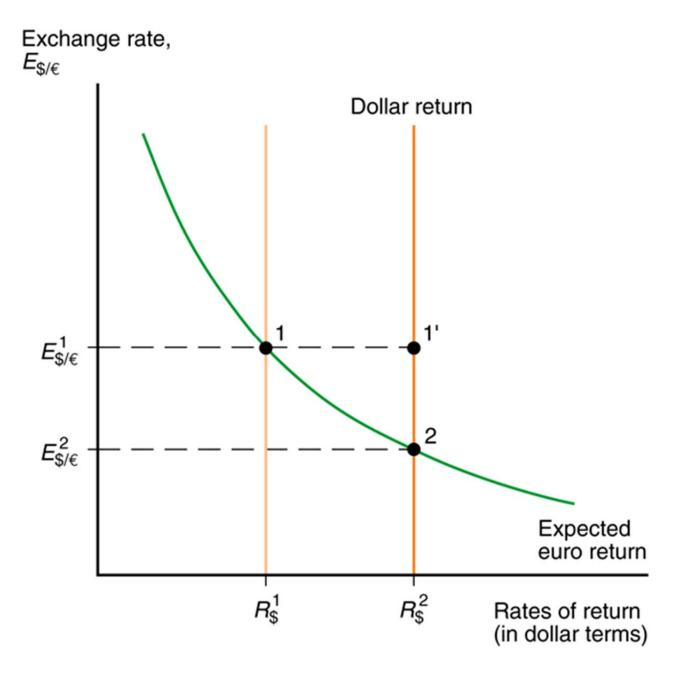
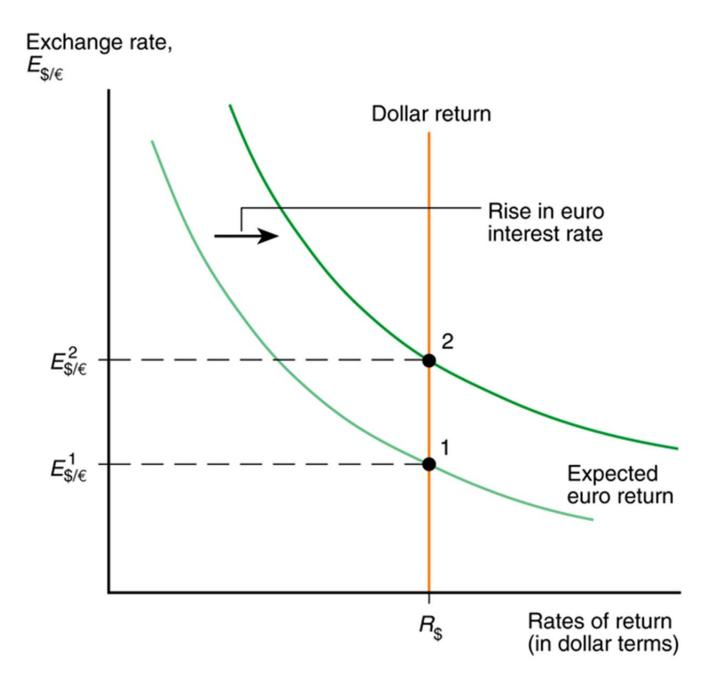


Fig. 14-6: Effect of a Rise in the Euro Interest Rate



• Figure 14-6 can also be used to illustrate an expected depreciation of the dollar (= appreciation of the euro)

$$R_{\$} = R_{\leqslant} + (E^e - E)/E$$

- Assume that $R_{\$} = R_{\$}$
- Then $E^e = E$
- $E^e \uparrow \Rightarrow E \uparrow$ equal changes
- An *expected* ten per cent depreciation leads to an *actual* ten per cent depreciation

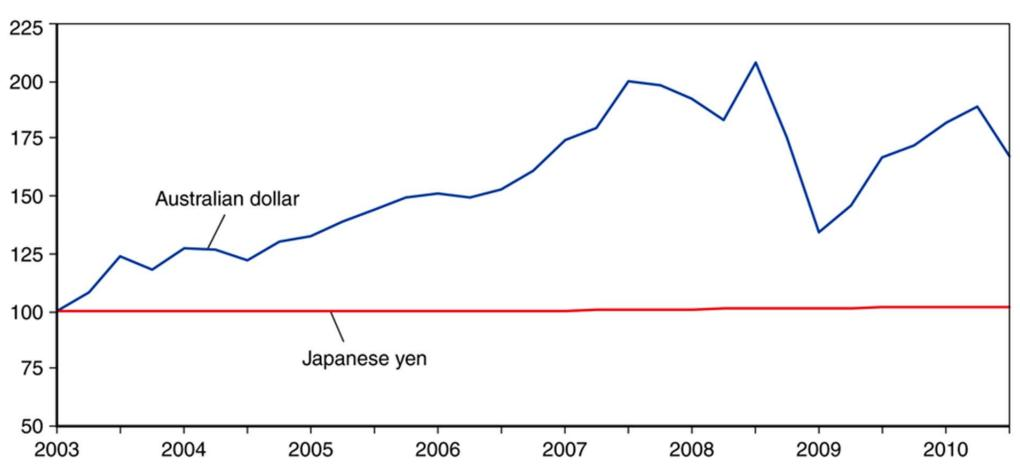
Carry trade

- Borrow low-interest currency: funding currency (Japanese yen)
- Buy high-interest currency: investment currency (Australian dollar)
- Profitable over long periods
 - gradual appreciation of investment currency
 - sudden crash (depreciation) of investment currency



Fig. 14-7: Cumulative Total Investment Return in Australian Dollar Compared to Japanese Yen, 2003-2010

Investment return



Source: Exchange rates and three-month treasury yields from Global Financial Data.

Possible explanation of carry trade

- 90 per cent probability of 1 per cent annual appreciation of Australian dollar
- 10 per cent probability of 40 per cent annual depreciation

Expected appreciation: $0.9 \times 1 - 0.1 \times 40 = -3.1$ per cent

Probability that a crash does not occur in year 1: 0.9

Probability that a crash does not occur in years 1–2: 0.9²

Probability that a crash does not occur in years 1–5: 0.9⁵

Probability that a crash occurs in years 1–5:

$$1 - 0.9^5 \approx 1 - 0.59 = 0.41 < 0.5$$



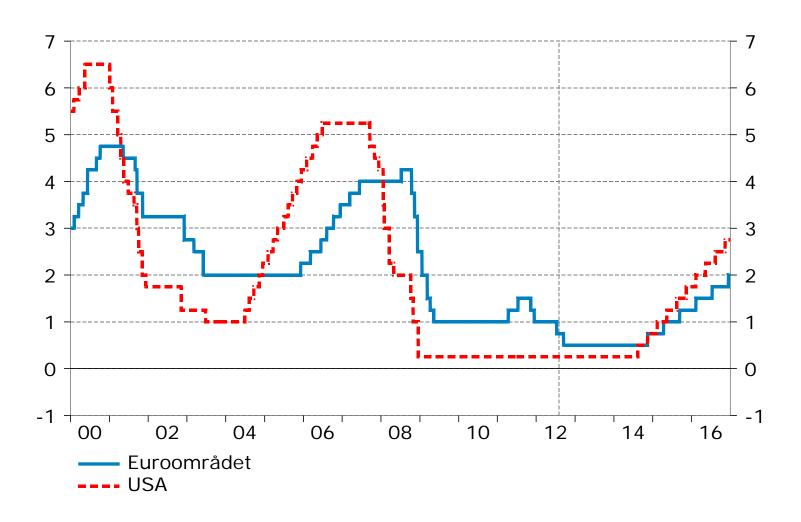
Complications

- R should be interpreted as short-run interest rate, which is usually taken to be controlled by the central bank.
- Long-term interest rates are determined in the market and do not have a strong relationship to current short-term interest rates they reflect future expected short-term interest rates.
- During the financial crisis interbank lending interest rates diverged dramatically from central bank policy rates.
- Fear that this could happen again if there are sovereign defaults



Styrräntor

Procent, dagsvärden



Reporanta

Procent, dagsvärden

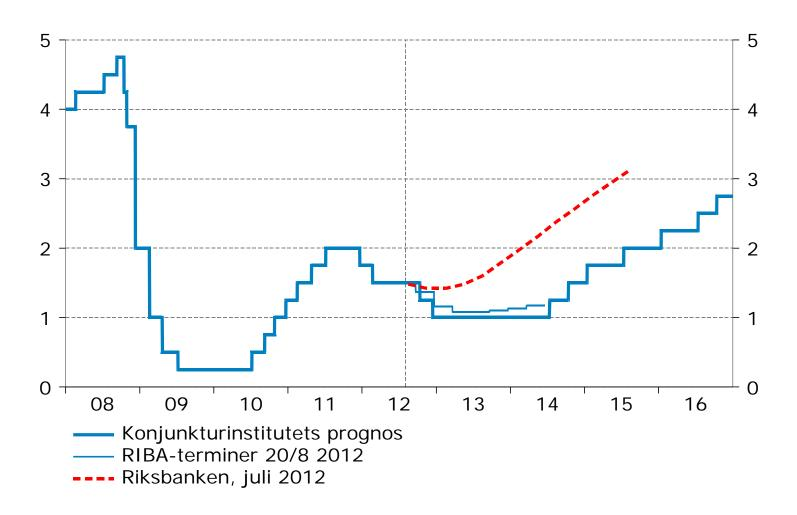
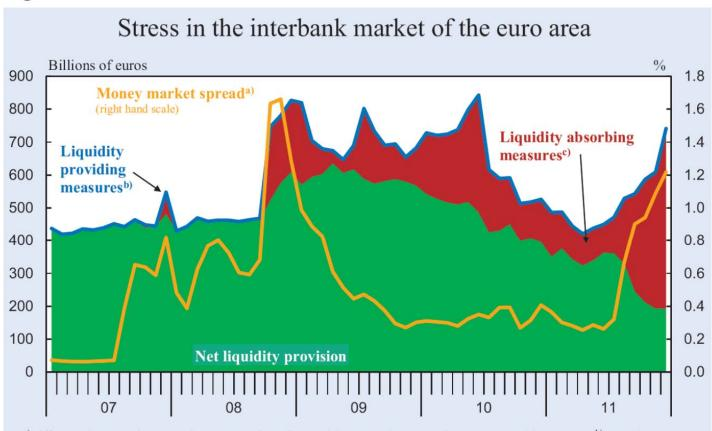


Figure 1.19

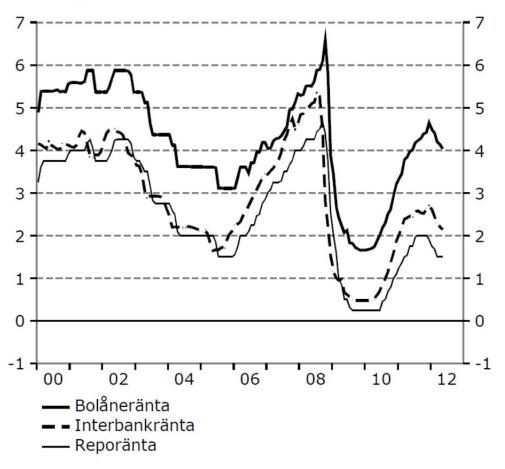


^{a)}Difference between the 3-months (unsecured) Euribor and the 3-months (secured) Eurepo (monthly average). ^{b)}Monthly average of main and longer-term refinancing operations and the use of the marginal lending facility of the ECB. ^{c)}Monthly average of the use of the deposit facility and fixed-term deposits at the ECB.

Source: European Central Bank, last accessed on 4 January 2012.

Diagram 36 Räntor

Procent, månadsvärden

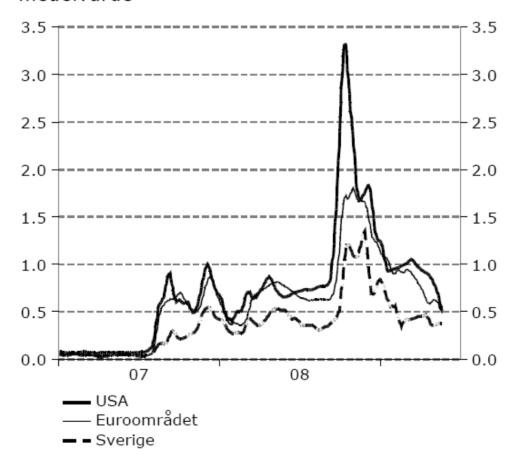


Anm. Löptider för bolåneräntor och interbankränta är 3 månader. Bolåneräntan avser genomsnittliga listpriser.

Källor: Riksbanken och Konjunkturinstitutet.

Diagram 39 Ränta på interbanklån, differens mot förväntad styrränta (basis spread)

Procentenheter, dagsvärden, 10-dagars glidande medelvärde

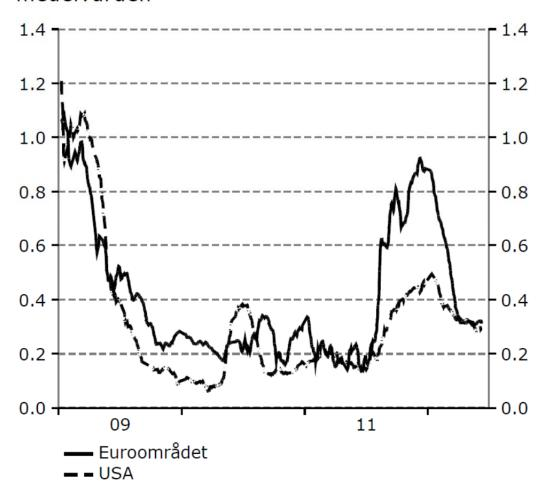


Anm. Löptid: 3 månader.

Källor: British Bankers' Association och Reuters.

Diagram 68 Ränta på interbanklån, differens mot förväntad styrränta

Procentenheter, dagsvärden, 5-dagars glidande medelvärden



Källor: European Banking Federation, British Banking Association och ECB.

The relationship between non-covered and covered interest rate parity

Think in terms of an American investor who considers a financial investment in the euro area with a certain maturity that will be exchanged back into dollars (either via the spot or the forward currency market)!

Non-covered interest rate parity

$$R = R^* + (E^e - E)/E$$

Covered interest rate parity

$$R = R^* + (F - E)/E$$

F = forward exchange rate

(F - E)/E = forward exchange rate premium on dollar relative to euro

Simultaneous non-covered and covered interest rate parity require that $F = E^e$.

 $F < E^e \Rightarrow (F - E)/E < (E^e - E)/E$. If so, the expected return from a forward transaction is lower than from a spot transaction. This reduces the demand for dollars in the forward exchange market, which causes a depreciation of the forward dollar exchange (F^{\uparrow}) .

Determinants of money demand

- 1. Expected return relative to other assets
- 2. Risk
- 3. Liquidity

Arguments in the money demand function

- 1. Interest rate (the opportunity cost of holding money)
- 2. Price level (the value of each transaction)
- 3. Real income (the number of transactions)

$$M^d = P \cdot L(R, Y)$$

$$M^d/P = L(R, Y)$$

Real money demand

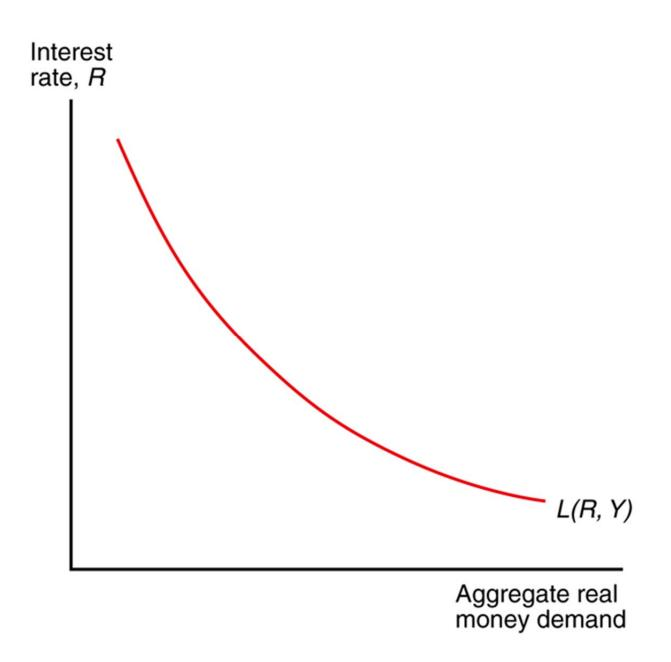
Demand for real cash balances

Equilibrium in the money market

$$M^s = M^d = P \times L(R, Y)$$

$$M^s/P = M^d/P = L(R, Y)$$

Fig. 15-1: Aggregate Real Money Demand and the Interest Rate



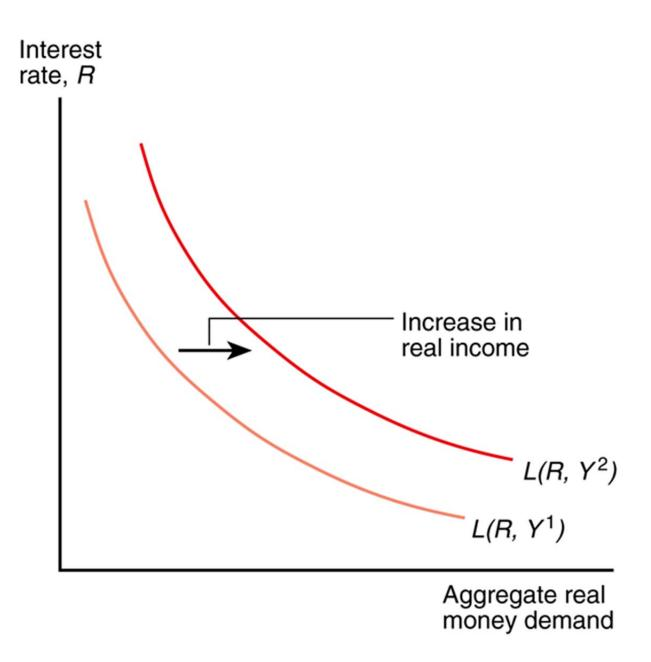


Fig. 15-3: Determination of the Equilibrium Interest Rate

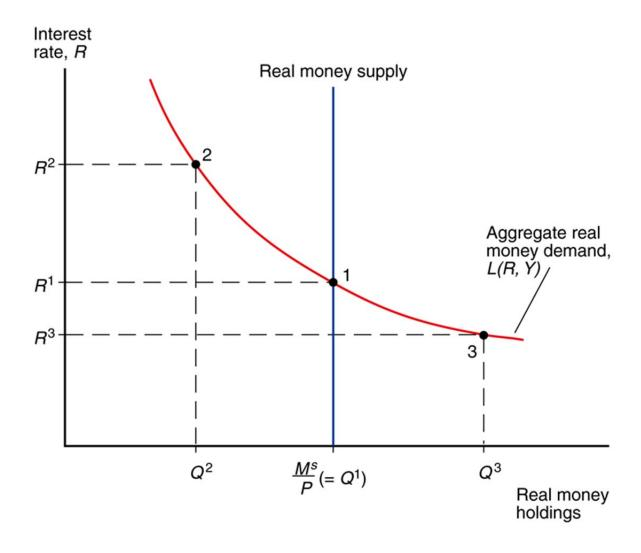


Fig. 15-4: Effect of an Increase in the Money Supply on the Interest Rate

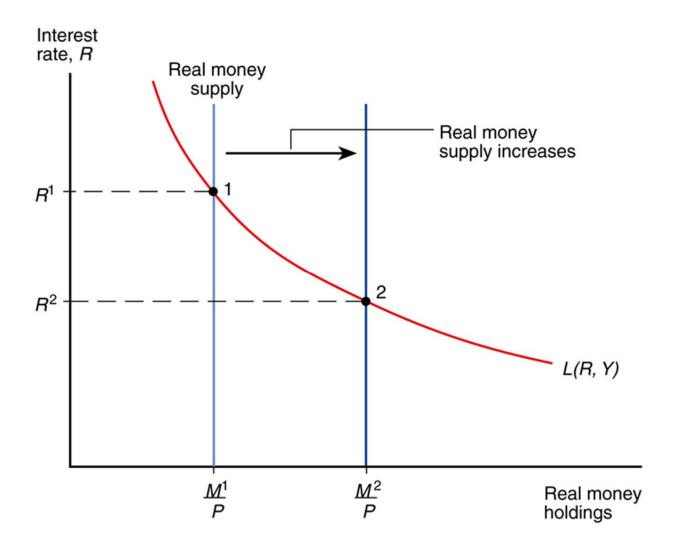


Fig. 15-5: Effect on the Interest Rate of a Rise in Real Income

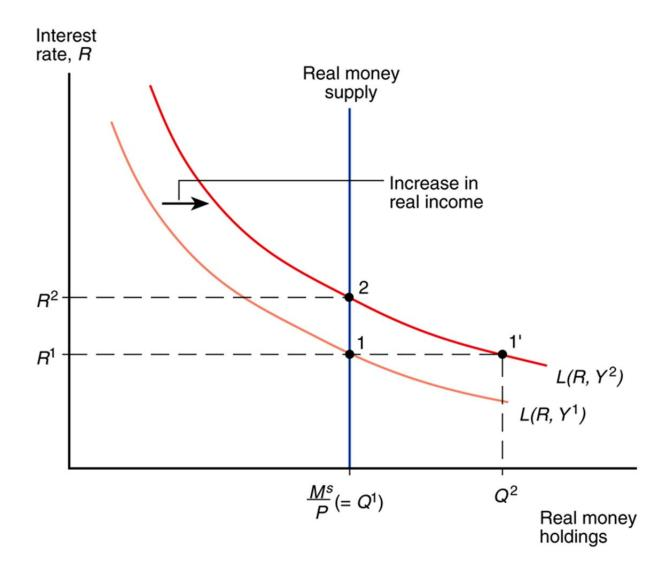


Fig. 15-6: Simultaneous Equilibrium in the U.S. Money Market and the Foreign Exchange Market

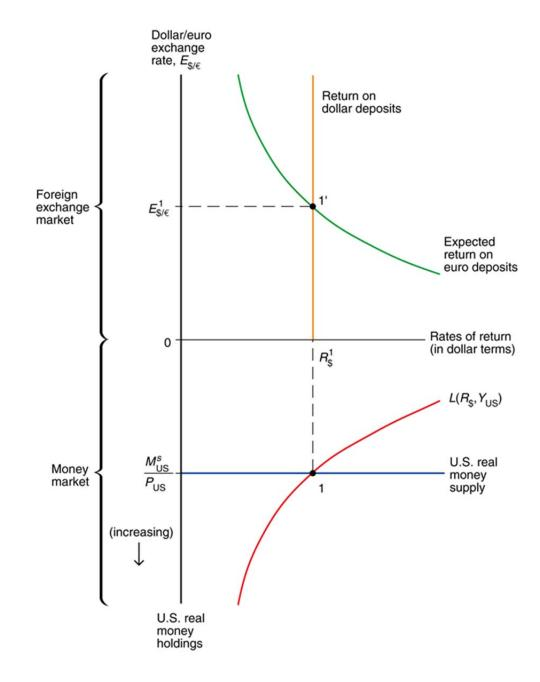


Fig. 15-7: Money Market/Exchange Rate Linkages

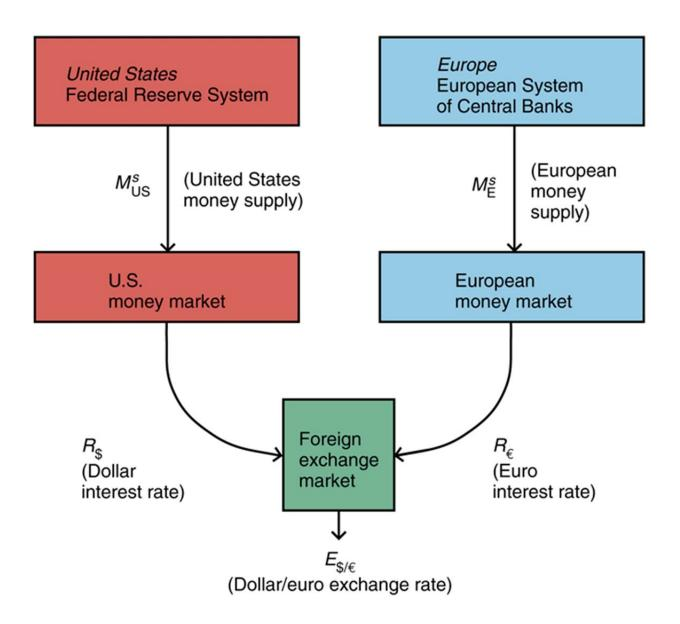


Fig. 15-8: Effect on the Dollar/Euro Exchange Rate and Dollar Interest Rate of an Increase in the U.S. Money Supply

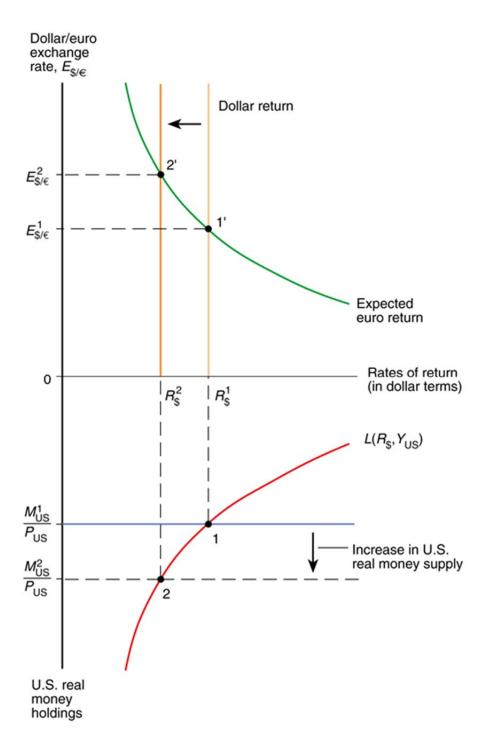
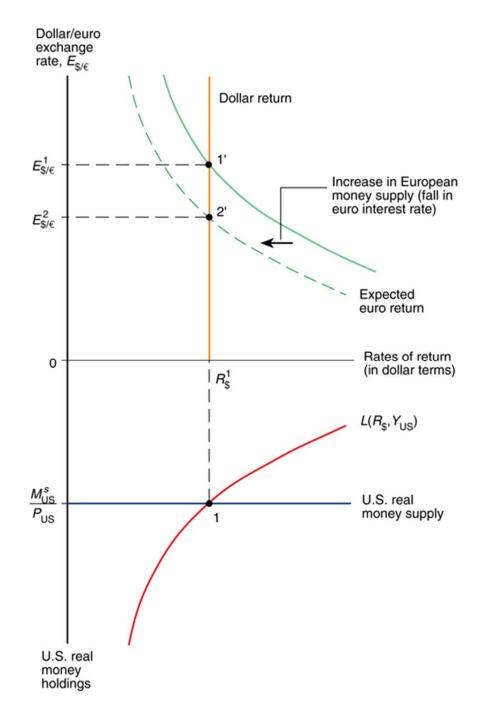


Fig. 15-9: Effect of an Increase in the European Money Supply on the Dollar/Euro Exchange Rate



Different time horizons

- 1. <u>Instantaneous effects (day, week, month)</u>
- Given output
- Given price level
- 2. Short run (1-2 years)
- Flexible output
- Given price level
- 3. Long run (5 years or more?)
- Given output (equilibrium level, natural rate, potential level, fullemployment level)
- Flexible price level



The determination of the long-run price level

Money market equilibrium:

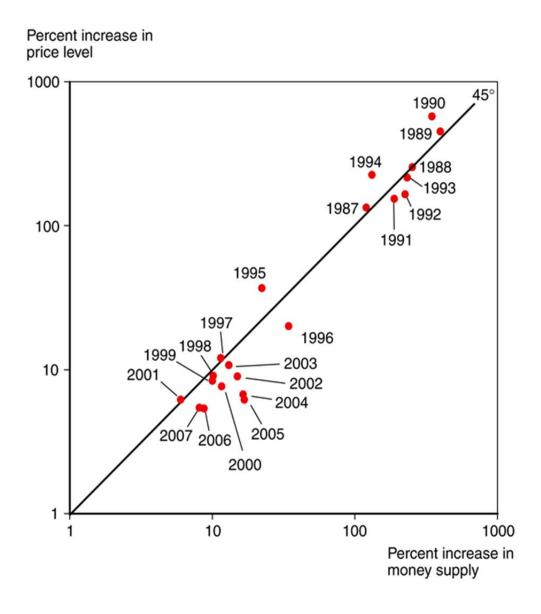
$$M^{s}/P = M^{d}/P = L(R, Y)$$

 $P = M^{s}/L(R, Y)$

- In the long run R and Y are at their equilibrium levels
- Long-run neutrality of money
- The price level is proportional to the money supply in the long run (the price level is doubled if the money supply is doubled etc.)



Fig. 15-10: Average Money Growth and Inflation in Western Hemisphere Developing Countries, by Year, 1987–2007



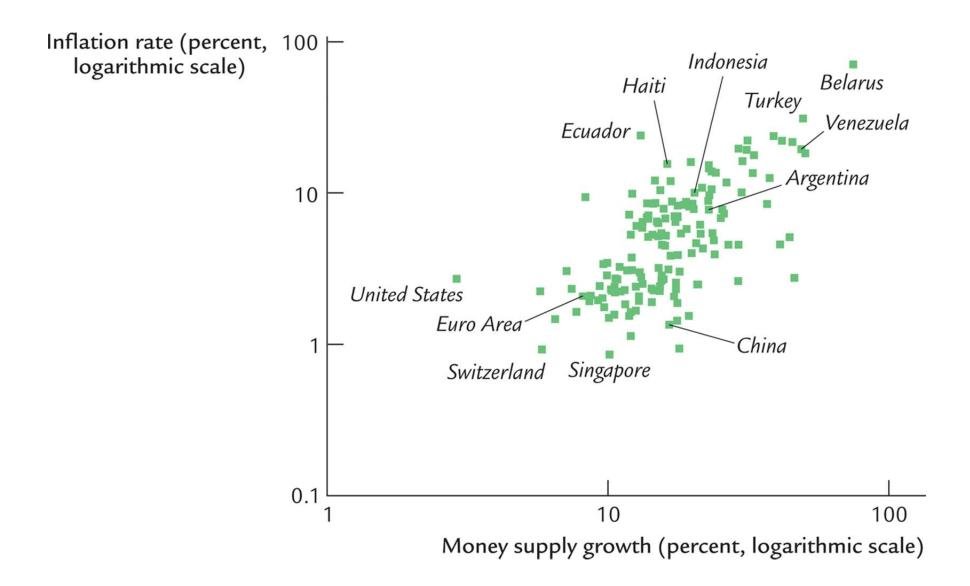


Figure 4-2: International Data on Inflation and Money Growth

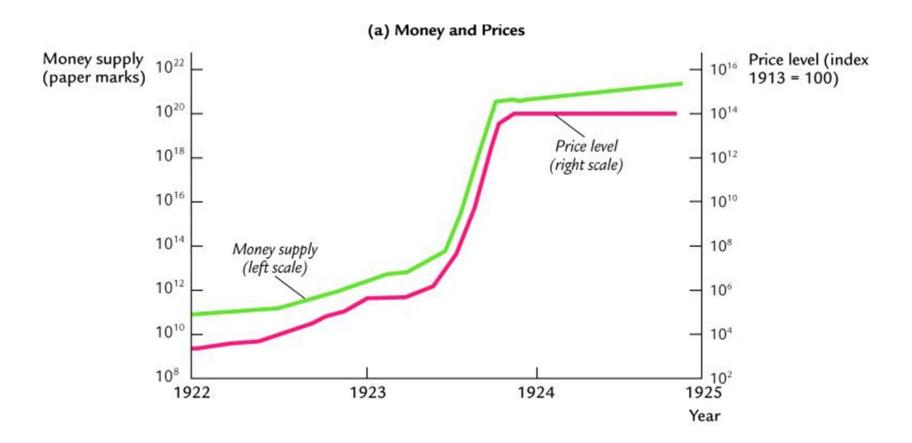


Figure 4-6a: Money and Prices in Interwar Germany

Fig. 15-12: Short-Run and Long-Run Effects of an Increase in the U.S. Money Supply (Given Real Output, Y)

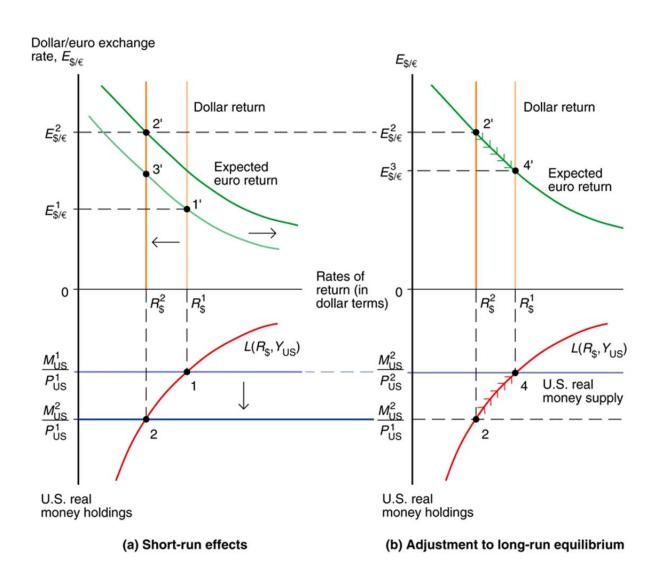
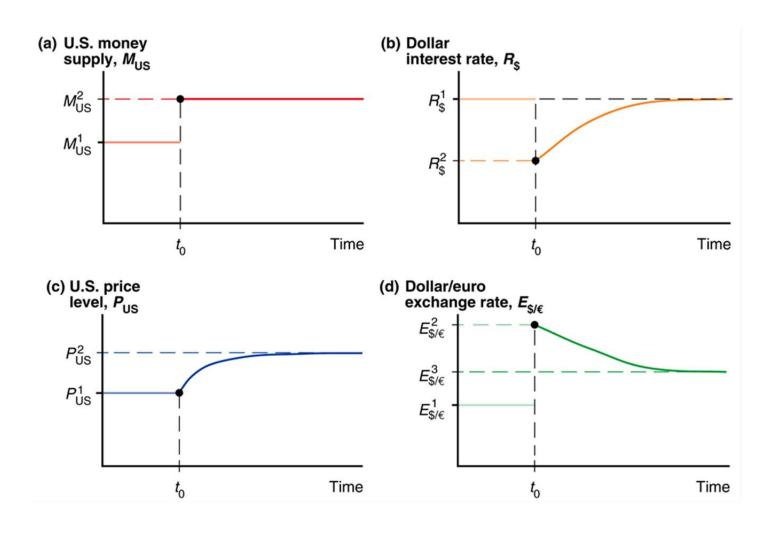


Fig. 15-13: Time Paths of U.S. Economic Variables After a Permanent Increase in the U.S. Money Supply



How good are exchange rate models for forecasting?

The models are better for the long run than for the short run.

The best short-run model is a "random walk" (like for the weather forecast):

$$\boldsymbol{E}_t = \boldsymbol{E}_{t-1} + \boldsymbol{\varepsilon}_t$$

 ε_t is a random variable with expected value = 0

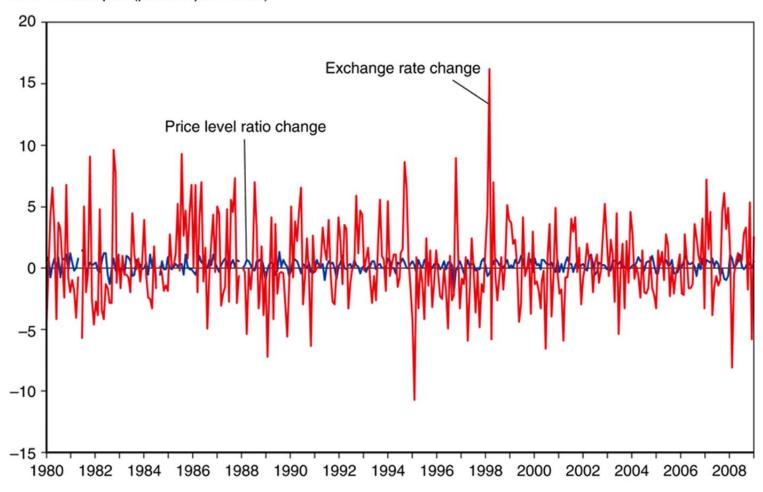
The exchange rate has the same characteristics as all asset prices (including stock prices): all available information is discounted in the price.

Only *new* information (which by definition is unknown now and therefore random) can change the price.



Fig. 15-11: Month-to-Month Variability of the Dollar/Yen Exchange Rate and of the U.S./Japan Price Level Ratio, 1980–2009

Changes in exchange rates and price level ratios–U.S./Japan (percent per month)



Source: International Monetary Fund, International Financial Statistics.

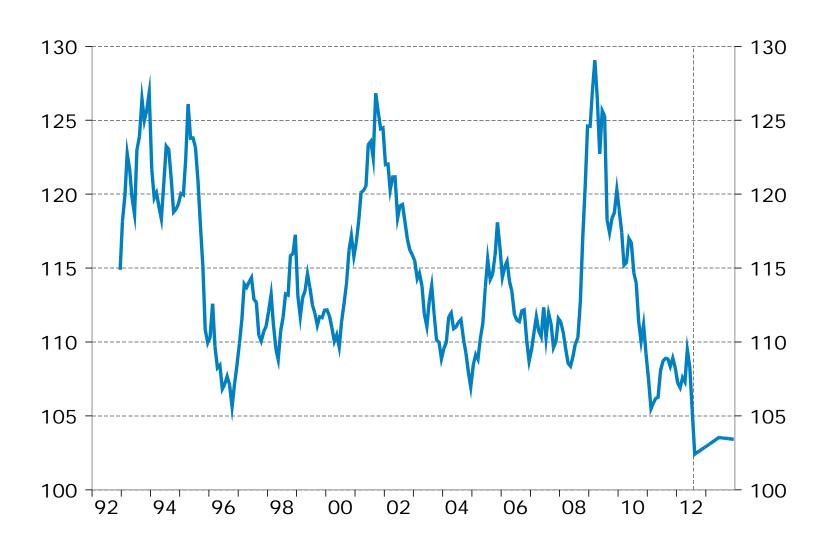
Växelkurser

Kronor per valutaenhet, månadsvärden



Kronans effektiva växelkurs - KIX

Index 1992-11-18=100, månadsvärden



Channels from money to prices

- 1. Excess demand for output and labour
- 2. Inflationary expectations
- 3. Raw materials prices
- 4. Exchange rate and import prices



The exchange rate under inflation targeting

- Modern central banks set the interest rate to reach an inflation target
 - If inflation rises above the target, the interest rate is raised and vice versa
 - Monetary policy is framed in terms of interest rates rather than money supply growth
- An increase in inflation (the price level) above the target typically causes an appreciation of the currency
 - the central bank is expected to raise the interest rate to bring down inflation again (the price level)
 - if unchanged price levels (and money supply) in the future, the future expected exchange rate is unchanged
 - interest rate parity requires that there is an expected exchange rate loss to compensate for the interest rate differential
 - this only occurs if the exchange rate appreciates today
 - empirical evidence in favour of this

