# How have we handled the economic crisis and what do we do now?

2009 Félix Neubergh Lecture Gothenburg, 8 December

## Structure of the lecture

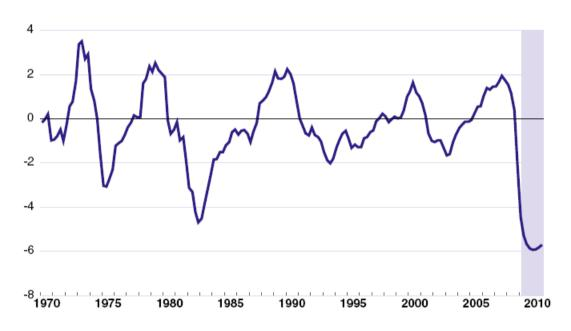
- The character of the crisis
- The handling of the crisis
- What now?
  - short-run exit
  - long-run system changes

## The character of the crisis

- What looked like an ordinary downturn in the US turned into a full-blown financial and economic crisis
  - falling house prices and subprime loan crisis
  - transmission to the global financial system
  - explosion of interest rate spreads
  - cessation of interbank lending
  - deleveraging and credit contraction
- World economic recession
  - large negative GDP gap for the whole OECD area
  - large contraction of world trade

Figure 1.16. The OECD output gap will be the largest in four decades

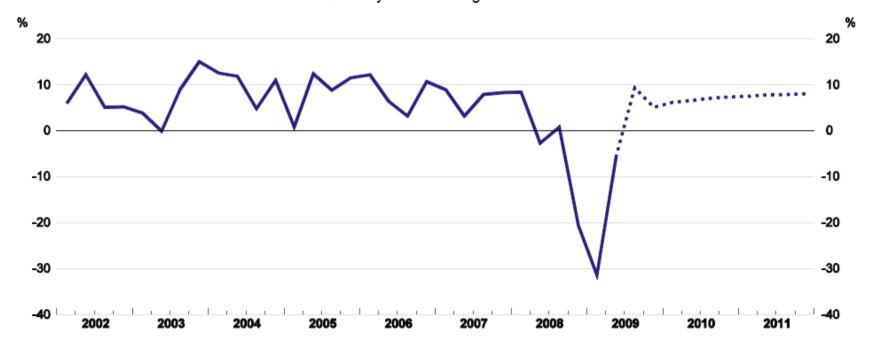
In percentage of potential output



Source: OECD Economic Outlook 85 database.

Figure 1.7. World trade growth is now rebounding

#### Quarterly annualised growth rate



Source: OECD Economic Outlook 86 database.

## Three lines of defence

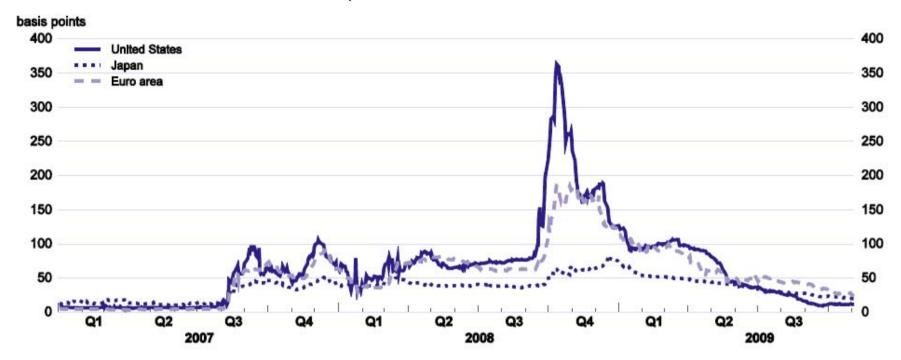
- 1. Emergency measures to deal with the financial turmoil
- 2. Monetary policy
- 3. Fiscal policy

## Emergency measures to deal with the financial crisis

- Liquidity provision and crisis loans from central banks
- Government support for bank take-overs
- Government take-overs of insolvent banks
- Higher deposit insurance
- Government guarantees of bank lending
- Government capital injections
- Government bail-outs
  - ring-fencing
  - purchases of toxic assets
- Once governments reacted they did so with impressive speed

Figure 1.2. Money market conditions have improved remarkably

Three-month spreads, last observation: 2 November 2009



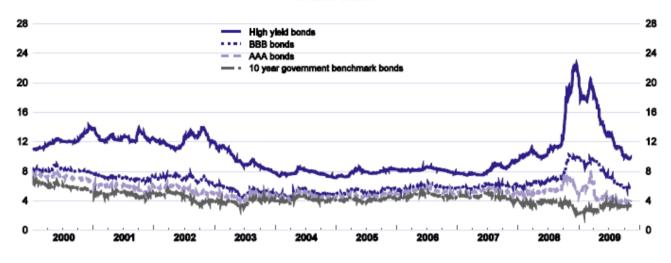
Note: Spread between three-month EURIBOR and EONIA swap index for euro area; spread between three-month LIBOR and overnight indexed swap for the United States and Japan.

Source: Datastream and Bloomberg.

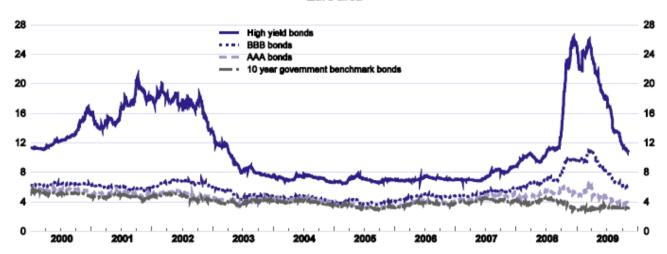
Figure 1.4. Corporate bond yields have declined considerably

Per cent, last observation: 4 November 2009

#### United States



#### Euro area

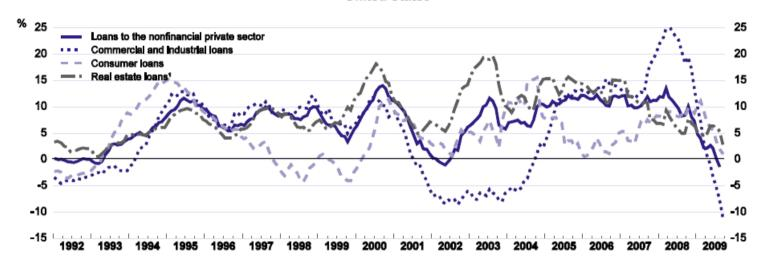


Source: Datastream; Merrill Lynch; IBOXX.

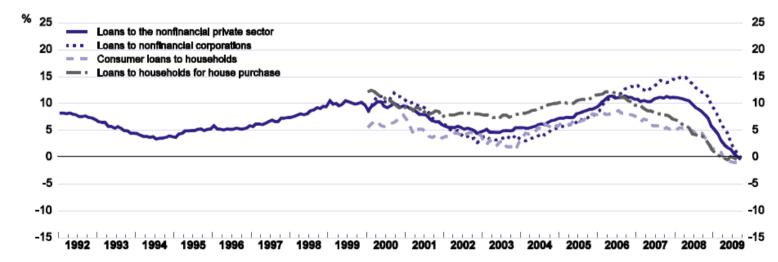
Figure 1.3. Bank lending growth has collapsed

Year-on-year growth rate

#### **United States**



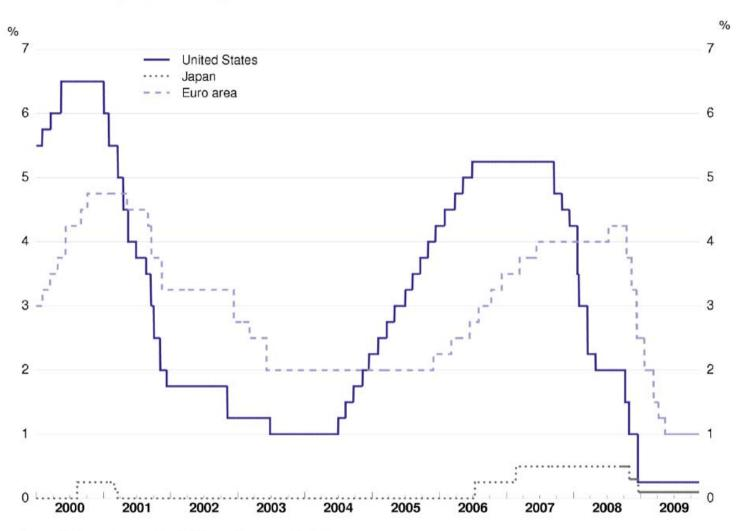
#### Euro area



## Monetary policy

- Fast cuts of central bank policy rates worldwide
- Resort to unconventional measures (quantitative easing)
- On the whole swifter monetary policy response than could be expected

### Monetary policy rates have remained at a low level



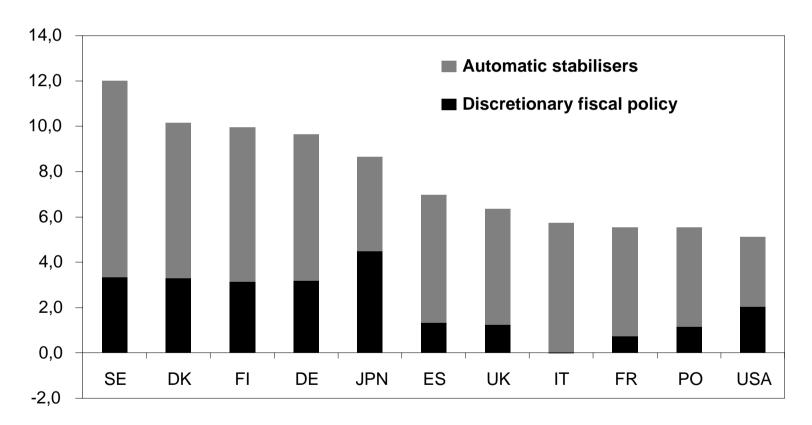
Source: Federal Reserve, Bank of Japan, European Central Bank.

## The conventional wisdom: avoid discretionary (activist) fiscal policy

- Long decisions lags
- Risks of political misuse
  - political business cycles
  - deficit bias
- Fiscal policy may be ineffective
  - Ricardian equivalence
  - offsetting rises in long-term interest rates
- Countercyclical policy should rely primarily on monetary policy and the automatic stabilisers in fiscal policy
- These conventional principles were swiftly abandoned in the extraordinary situation that arose
  - reliance on both automatic stabilisers and discretionary measures
  - measures on both the expenditure and the tax side

## Size of the fiscal stimulus packages and automatic stabilisers 2009 and 2010

#### Per cent of GDP



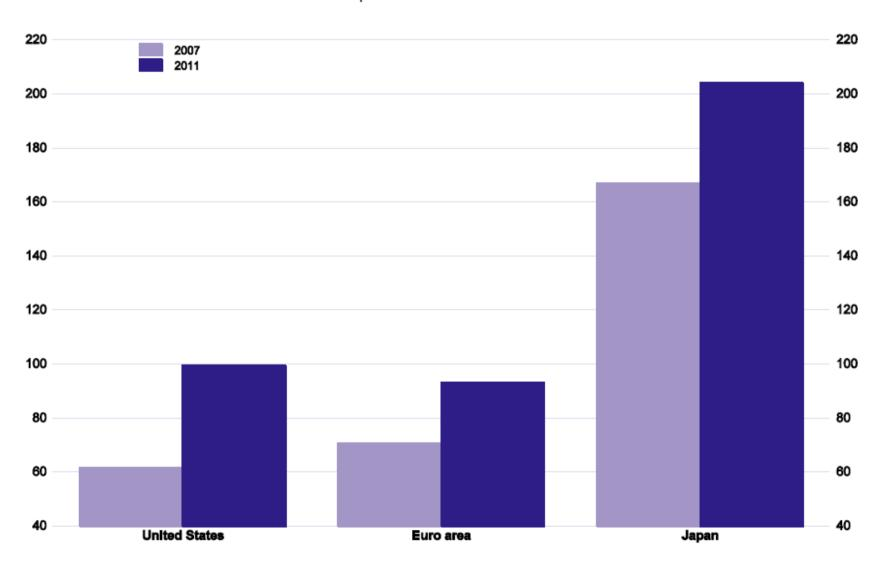
Source: OECD Economic Outlook June 2009

### **Fiscal balance**

	2009	2010	
Denmark	-2.5	-5.4	
Finland	-2.3	-4.8	
Greece	-12.7	-9.8	
Iceland	-15.7	-10.1	
Ireland	-12.2	-12.2	
Italy	-5.5	-5.4	
Japan	-7.4	-8.2	
Spain	-9.6	-8.5	
Sweden	-2.0	-3.0	
United Kingdom	-12.6	-13.3	
United States	-11.2	-10.7	
Euro area	-6.1	-6.7	
Total OECD	-8.2	-8.3	

#### Government debt levels are being pushed to record highs

In per cent of nominal GDP



Source: OECD Economic Outlook 86 database.

## Long-run sustainability of fiscal policy

 The intertemporal budget constraint: future primary surpluses must be at least as large as the current debt

#### The S2-indicator:

 the permanent increase in tax revenues (or reductions in government expenditures) in percent of GDP required for meeting the intertemporal budget constraint

## The S2-indicator on fiscal sustainability

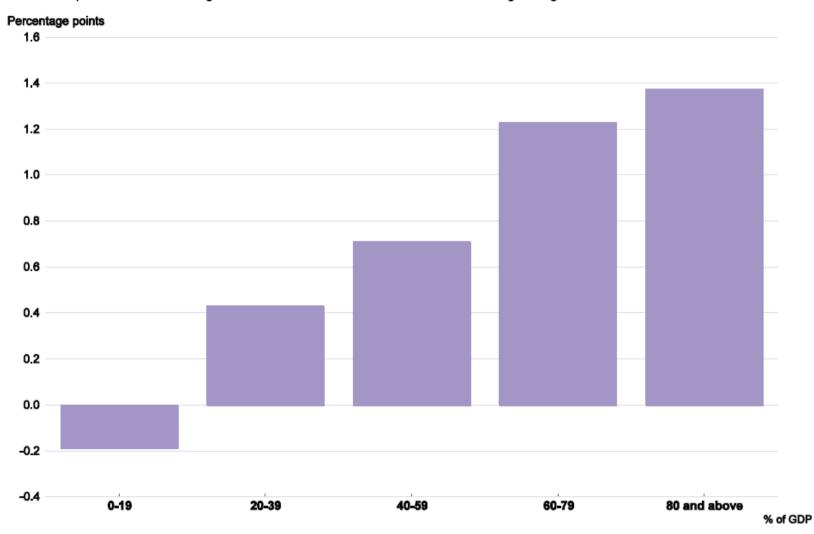
Belgium	5.3
Denmark	-0.2
Estonia	1.0
France	5.6
Germany	4.2
Greece	14.1
Ireland	15.0
Italy	1.4
Latvia	9.9
Lithuania	7.1
Netherlands	6.9
Spain	11.8
Sweden	1.8
United Kingdom	12.4
Euro area	5.8
EU27	6.5

## The sustainability problem

- Demographic pressures from an ageing population
- The fiscal deficits in the crisis come on top of the demographic problems
- Sustainability problems may reduce the effectiveness of short-run fiscal stimuli
  - interest rate rises because of higher risk premia
  - high debt/high deficits raise the probability of tax rises/transfer reductions in the near future which tends to reduce private consumption already now

#### Higher government debt tends to raise long-term interest rates

Spread between long-term and short-term interest rates versus gross government debt in % of GDP

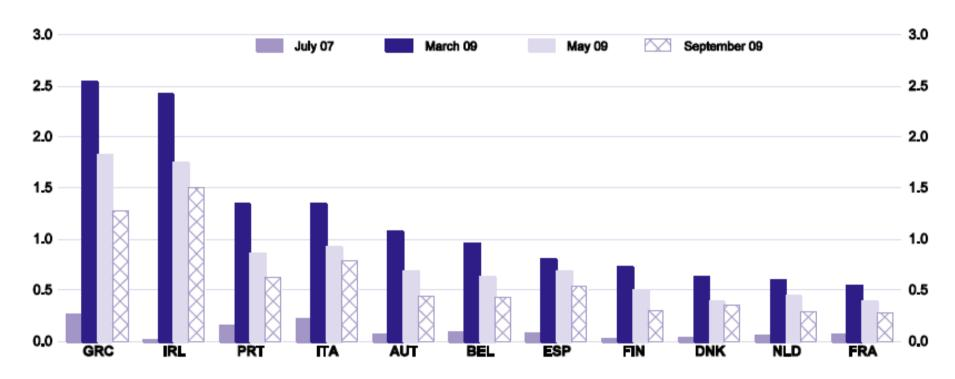


*Note*: Bars represent average across all OECD countries for which data are available over the period 1994 to 2008. Short-term interest rates are typically rates on 3-month Treasury bills and long-term interest rates those on 10-year government bonds.

Source: OECD Economic Outlook 86 database.

Figure 1.15. Sovereign bond spreads in the euro area remain above pre-crisis levels

Spread with German yield (percentage points)



Source: Datastream.

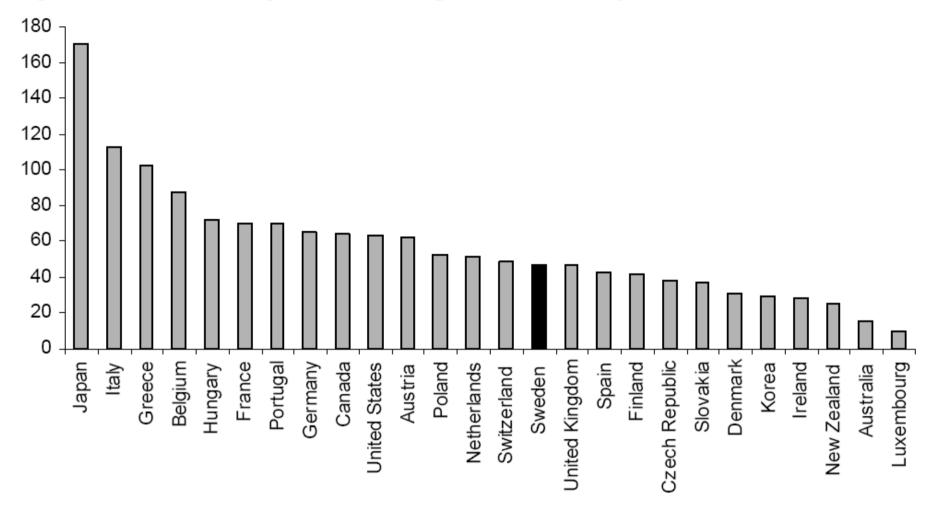
## The sustainability problem

- Demographic pressures from an ageing population
- The fiscal deficits in the crisis come on top of the demographic problems
- Sustainability problems may reduce the effectiveness of short-run fiscal stimuli
  - interest rate rises because of higher risk premia
  - high debt/high deficits raise the probability of tax rises/transfer reductions in the near future which tends to reduce private consumption already now

## The Swedish situation is different

- Low government deficits and debt
- Favourable sustainability (S2) calculations
- Political consensus on fiscal discipline
- Strong fiscal framework
- Good track record of fiscal consolidation

Figure 1.8 General government gross debt in per cent of GDP



Source: OECD (2008a).

## The S2-indicator on fiscal sustainability

Belgium	5.3
Denmark	-0.2
Estonia	1.0
France	5.6
Germany	4.2
Greece	14.1
Ireland	15.0
Italy	1.4
Latvia	9.9
Lithuania	7.1
Netherlands	6.9
Spain	11.8
Sweden	1.8
United Kingdom	12.4
Euro area	5.8
EU27	6.5

## Swedish fiscal policy

- Discretionary stimulus of around 1 per cent of GDP already in 2009 Budget Bill before Lehman Brothers
- Then reluctance to stimulate more until autumn 2009
  - reliance on automatic stabilisers
- Additional discretionary stimulus of around 1 per cent of GDP in 2010 Budget Bill
  - but 2/3 of the stimulus is permanent rather than temporary
  - election concerns?

## Sweden - Change in cyclically adjusted fiscal balance (net lending)

	2008	2009	2010
2009 Budget Bill	0.7	-0.9	0.3
2009 Spring Fiscal Bill	1.3	-2.1	-0.2
2010 Budget Bill	0.7	-0.9	-1.2

## The Swedish situation is different

- Low government deficits and debt
- Favourable sustainability (S2) calculations
- Political consensus on fiscal discipline
- Strong fiscal framework
- Good track record of fiscal consolidation

## Swedish fiscal policy

- Discretionary stimulus of around 1 per cent of GDP already in 2009 Budget Bill before Lehman Brothers
- Then reluctance to stimulate more until autumn 2009
  - reliance on automatic stabilisers
- Additional discretionary stimulus of around 1 per cent of GDP in 2010 Budget Bill
  - but 2/3 of the stimulus is permanent rather than temporary
  - election concerns?

## Good that selective support has been avoided

- No selective support to the automotive industry
  - such support could have opened the floodgates
  - Swedish car industry has likely to contract
- No selective support to hard-hit municipalities/ regions
  - bail-outs would give moral-hazard problems

## What do we do now?

## The short-run handling of the on-going crisis: exit strategies

- financial emergency measures
- monetary policy
- fiscal policy

## Long-term system changes to avoid future crises

- financial regulation
- monetary policy regime
- fiscal institutions
- research and our way of thinking

## Financial-market emergency measures

- Trade-off between risks of new financialmarket problems and moral-hazard problems
- Worse problem if emergency measures dismantled too early than if they remain for too long
  - Japan is a warning example

## What exit should come first?

### **Monetary policy**

 Too late exit could create a new asset price bubble causing financial crisis in the future

### Fiscal policy

 Too late exit would worsen the fiscal sustainability problems

### **Government debt dynamics**

$$d_t - d_{t-1} = p + (i-n)d_{t-1}/(1+n)$$

d = government debt as a percentage of GDP

p =the primary fiscal deficit as a percentage of GDP

i = interest rate

n = growth rate of no min al GDP

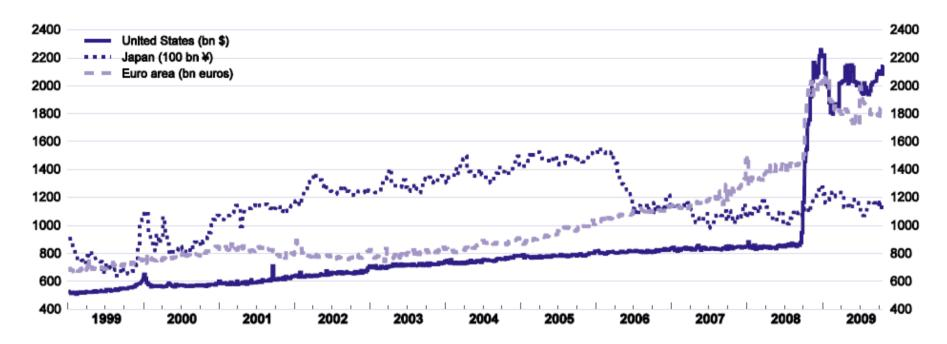
## Considerations regarding debt reductions

- The "easy" way of reducing government debt is to inflate it away
  - but it may be costly to get inflation down again afterwards
- Reduce deficits again
  - tax smoothing theory says that the debt level can be allowed to rise from one level to another in response to the crisis
  - but potentially dangerous not to have "safety margins" in the event of future crises

## Commitment to stronger public finances in the future

- Credible commitment would enhance the efficiency of the current fiscal stimulus
- Sweden committed to an unconditional path of fiscal consolidation in the 1990s
- But given current uncertainty about the recession conditional fiscal consolidation is preferable
  - but it is likely to be less credible
- Future rises of the retirement age may be credible

Figure 1.13. Central bank balance sheets have expanded strongly in the United States and the euro area



Source: Datastream.

# With fiscal tightening monetary policy may have to stay expansionary for longer

- The huge expansion of central bank balance sheets is not in itself cause for worry
  - more central bank debt has substituted for the ordinary credit creation in the bank system
  - it should be possible to reduce central bank debt in an orderly fashion when credit markets return to normality
- The worry should be instead that central banks pay too little attention to asset prices

### Different policy mix in Sweden?

- Sweden could exit later from fiscal stimulus
- Monetary policy could be tightened earlier to prevent property prices from rising too much
- Our problem is rather to adjust to the actions of others: the recovery of the world economy could take time
  - early exit from expansionary fiscal policy in big countries?
  - high deficits could make expansionary fiscal policy abroad ineffective

#### System reforms to prevent future crises

- Financial regulation
- The monetary policy regime
- Fiscal policy institutions
- Our thinking in general and academic research

### Financial regulation reforms

- (Limits to bonuses)
- Higher capital requirments
- More encompassing regulation
- More international co-ordination
- More focus on macroeconomic systemic risks
- Rating institutions
- Limits on repackaging of loans
- o Narrow banking?
- o Smaller banks?
- o Transformation of debt to equity?

### The existing monetary policy regime

- Independent central banks with inflation targets
  - low and stable inflation
  - lower cyclical volatility
  - the **Great Moderation**
- But precisely this policy may allow large imbalances to develop
  - unsustainable asset price hikes
  - overexpansion of credit
  - excessive risk taking
- The existing regime "takes care of the mosquitos but swallows the camels"
  - smaller disturbances are smoothed but disasters occur from time to time

### A reformed monetary policy regime

- The current focus on inflation targeting (and cyclical stabilisation) is too simplistic
- One should probably broaden the objectives to preventing excessive credit growth and excessive asset price swings
  - but what does "excessive" mean?
  - need for more instruments: cyclical variations in capital adequacy ratios
  - more difficult to hold central banks accountable
- But the problems with broader objectives may be smaller than the problems with the current system

### The fiscal policy regime

- Many contries entered the crisis with too weak public finances and had done too little to deal with the demographic challenge
- EU fiscal rules were not respected
- Stronger national rules are needed

# Other countries would benefit from adopting Swedish fiscal rules

- Fiscal surplus of one per cent of GDP over the cycle
- Central government expenditure ceiling
- Balanced-budget rule for local governments
- But also the Swedish rules could be improved
  - restrict possibilities of tax expenditures and movement of payment between years
  - define the fiscal surplus target more clearly
  - better co-ordination of fiscal targets and pension rules
- National fiscal policy councils

### Our general thinking and academic research

- Why did we not anticipate the crisis?
- There were warnings
  - house prices
  - global macroeconomic imbalances

#### • But:

- the crisis occured in a different way
- the extent of excessive risk taking was a surprise
- so was the transmission of financial problems

### There was a systemic failure on the part of economics

- Lack of integration of macro economics and finance
- Macro economists were not aware of what was happening in financial markets
- Financial markets are not adequately built into macroeconomic workhorse models
- Finance did not focus on general equilibrium macro effects
  - optimal portfolios of individual investors
  - proper pricing of various instruments
- Too much focus on rational expectations and rational behaviour
  - we should learn more from economic history and psychology

#### Conclusions

- Economists can do better
- Policy makers can do better by already applying the knowledge we have
  - systems to avoid crises and to deal with them if/when they arise
- So far good marks to policy makers for dealing with the financial and economic crisis once it started
- But the jury is still out regarding the exit